

# **2015 PROS Academy**

PROS AND HCBS IN A WORLD OF
MANAGED CARE
HEALTH HOMES
PERFORMING PROVIDER SYSTEMS
VALUE BASED PAYMENT

November 20, 2015

#### **PSYCHIATRIC REHABILITATION**

#### **PARITY**

- Rehabilitation and Recovery Outcomes
- Functional Improvement
- Skill Development
- Wellness Management
- Housing
- Employment
- Education



#### **PSYCHIATRIC REHABILITATION**

## **Market Your Outcomes and Services To**

- Managed Care Plans
- Health Home Care Managers
- Integrated Networks

   -PPS, ACO, IPA



# Psychiatric Hospitalization Status and Emergency Room Use



#### PROS Rates of Psychiatric Hospitalization: Prior to and During PROS\*

	Total Enrolled with a Follow-Up	Percent of Individuals with at least one Psychiatric Hospitalization in 6 months Prior to PROS enrollment**	Percent of individuals with at least one Psychiatric Hospitalization in 6 months prior to most recent Follow-up**	Percent Decrease
9/30/2011	3329	17.7%	7.5%	57.6%
9/30/2012	4526	21.2%	7.5%	64.6%
9/30/2013	6657	25.6%	9.0%	64.8%
9/30/2014	6756	27.0%	8.8%	67.4%
9/30/2015	6864	28.5%	8.4%	70.5%

<sup>\*\*</sup> Number hospitalized divided by the number of individuals with a valid hospitalization value (denominator excludes those with missing/unknown hospitalization status).



<sup>\*</sup>Sample includes all individuals enrolled on the reference date with at least one follow-up in CAIRS.

Office of Mental Health

#### PROS Rates of Psychiatric Hospitalization: Prior to and During PROS\*

	Total Enrolled with a Follow-Up	Percent of Individuals with at least one Psychiatric Emergency Room visit in 6 months prior to PROS enrollment**	least one Psychiatric Emergency Room	Percent Decrease
9/30/2011	3329	16.60%	7.80%	53.0%
9/30/2012	4526	18.10%	7.40%	59.1%
9/30/2013	6657	22.10%	9.40%	57.5%
9/30/2014	6756	22.80%	9.10%	60.1%
9/30/2015	6864	24.30%	8.60%	64.6%

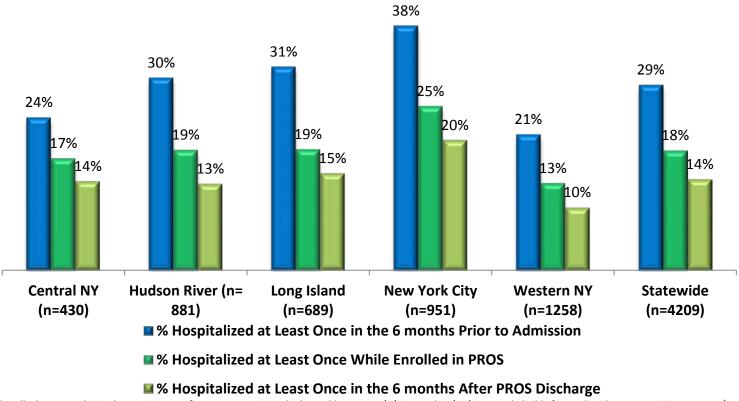
<sup>\*</sup>Sample includes all individuals enrolled on the reference date with at least one follow-up in CAIRS. .

<sup>\*\*</sup>Number with Emergency Room use divided by the number of individuals with a valid ER value (denominator excludes those with missing/unknown ER status).

\*\*Number with Emergency Room use divided by the number of individuals with a valid ER value (denominator excludes those with missing/unknown ER status).

\*\*Number with Emergency Room use divided by the number of individuals with a valid ER value (denominator excludes those with missing/unknown ER status).

#### PROS Rates of Psychiatric Hospitalization: Pre, During and Post PROS\*

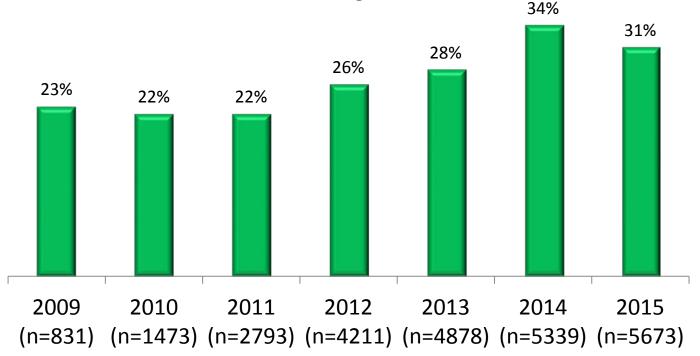


<sup>\*</sup>Sample includes all who were admitted to PROS on or after January 1, 2008, discharged between 1/1/2014 and 12/31/2014, and eligible for Medicaid. Sample excludes those with the discharge reason Deceased or Switching to a different PROS. All hospitalization data are from Medicaid and MHARS.



# **Discharge Status**

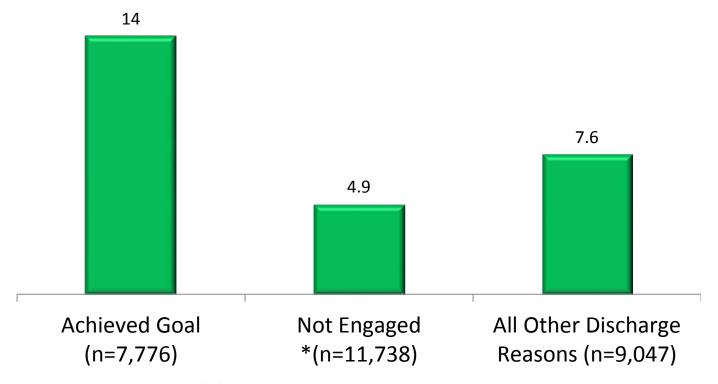




<sup>\*</sup> Each year is 10/1 - 9/30



#### **Length of Stay in PROS by Discharge Status\* (in Months)**



<sup>\*</sup> Sample includes all discharges as of 9/30/15



#### **PSYCHIATRIC REHABILITATION**

### **PREPARE**

- Quality
- > Track Outcomes
- Frequently Evaluate Progress Towards Goals
- ➤ Develop the Skills of Your Staff
  - ✓ Person centered
  - ✓ Customer Service
  - ✓ Engagement/Motivation
  - ✓ Psychiatric Rehabilitation
  - ✓ Supports

